

250meters Long-Distance PoE Switch for CCTV

WI-PS205(V2) | WI-PS210(V2) | WI-PS210G(V2) | WI-PS518G(V3) | WI-PS526G(V2)



Overview

Complied with 802.af/at/bt(Hi-PoE), Wi-Tek Long-Distance PoE Switch provide 4/8/16/24 10/100Mbps PoE RJ-45 ports, which can flexibly meet the demand for multiple PoE Output in different application scenarios.In addition, Wi-Tek Long-Distance PoE Switch can extend the data transmission distance to 250m, breaking the distance limit and improving the device availability. At the same time, Wi-Tek Long-Distance PoE Switch provide valuable features such as extend mode, PoE Watchdog, Port isolation, creating reliable network to grow your business.

Features

Hi-PoE 60W Design for Higher Powered PoE Devices

High-PoE switch is the upgraded version of PoE switch with higher PoE power. There are many emerging applications that take advantage of high-power PoE, such as bui Iding infrastructure with LED display, PTZ IP cameras, and other high power consumption devices.

PoE 250m Long Distance to Extend Network

DIP switch provides Extend Mode. All PoE ports can transmit data and power up to 250 meters. No further hardware or configuration is necessary, easy-to-use and cost-saving. Perfect for surveillance camera deployment in large areas.

Smart PoE Watchdog to Reboot Camera Automatically

Watchdog is able to monitor status of camera in real time. Once the camera stops working and does not respond to the switch, the switch will reboot the camera, making surveillance management easier.

Port Isolation to Prevent Broadcast Storm

With VLAN Mode, all PoE ports only can communicate with uplink ports. Avoid data leakage between each port and prevent broadcast storm from disabling network.

Double Uplink to Eliminate the Bandwidth Limit

Uplink ports superficially resembles any other normal port on a switch or hub. Additionally, connecting the uplink port on one switch to the normal port on another switch cab helps expand the size of the network.

Specifications







Model	WI-PS205	WI-PS210	WI-PS210G
Interfaces			
Downlink Ports	4*100Mbps RJ45 PoE Ports	8*100Mbps RJ45 PoE Ports	8*100Mbps RJ45 PoE Ports
Uplink Ports	2 x 10/100Mbps RJ45 Ports	2 x 10/100Mbps RJ45 Ports	2*100/1000Mbps RJ45 Ports
PoE			
PoE Port	Port 1: 802.3 bt Port 2-4: 802.3 af/at	Port 1: 802.3 bt Port 2–8: 802.3 af/at	Port 1: 802.3 bt Port 2–8: 802.3 af/at
PoE Standard	802.3af/at/bt compliant PoE		
PoE Power Supply Type	Mid-span and End-span		
PoE Pin Assignment	1/2(+), 3/6(-), 4/5(+), 7/8(-)		
PoE Power	60 W max for port 1 30 W max for port 2-4 65 W Max. (PoE power budget)	60 W max for port 1 30 W max for port 2-8 120 W Max. (PoE power budget)	60 W max for port 1 30 W max for port 2-8 120 W Max. (PoE power budget)
Switch Property			
Standards and Protocols	IEEE 802.3i IEEE 802.3u IEEE802.3af IEEE802.3at IEEE802.3bt		IEEE 802.3i IEEE 802.3u IEEE 802.3ab IEEE802.3af IEEE802.3at IEEE802.3bt
Forwarding Mode	Store and Forward		
Switching Capacity	1.2 Gbps	2 Gbps	5.6 Gbps
Packet Forwarding Rate	0.89 Mpps	1.49 Mpps	4.17 Mbps
MAC Address Table	1k	2k	2k
Packet Buffer Memory	768KB	768KB	4MB
Power Supply			



CE, FCC, RoHS, UKCA, RCM

Certification





	1		
Model	WI-PS205	WI-PS210	WI-PS210G
Power Consumption	Idle: 2W 100% Traffic Rate with PoE: 62 W	Idle: 2W 100% Traffic Rate with PoE: 122W	Idle: 2W 100% Traffic Rate with PoE: 122W
Physical Characteristics			
LED Indicators	PoE: Solid on: Equipment connected, normal power supply Off: Port not for terminal equipment power supply LNK/ACT: Solid on: Port connected Blinking: Data transmission Off: Port disconnected PWR: Solid on: The device power on is normal Off: The device is power off or failed		
Fan Quantity	Fanless		
Dimensions (W*D*H)	190*130*35mm	210*150*35mm	210*150*35mm
M • 1 •	Net Weight: 0.6kg	Net Weight: 0.75kg	Net Weight: 0.75kg
Weight	Package Weight: 1kg	Package Weight: 1.15kg	Package Weight: 1.2kg
Installation	Wall-Mounted	Wall-Mounted	Wall-Mounted
Environmental			
Reliability	Surge Immunity	Common mode 6KV Differential mode 2KV	
	ESD Protection	Contact discharge 6K Air discharge 8KV	
Operating Temperature	-10°C ~ 55°C (14°F ~ 131°F)		
Storage Temperature	-40°C ~ 70°C (-40°F ~ 158°F)		
Operating Humidity	10-90% RH non-condensing		
Storage Humidity	5-90% RH non-condensing		
Certification			





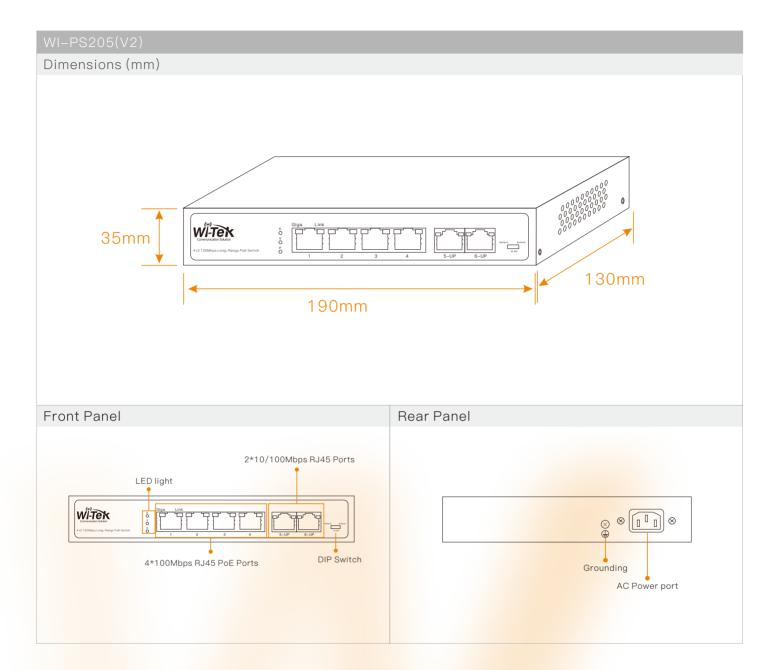
Model	WI-PS518G	WI-PS526G	
Interfaces			
Downlink Ports	16*100Mbps RJ45 PoE Ports	24*100Mbps RJ45 PoE Ports	
Uplink Ports	1*100/1000Mbps RJ45 Port 1*100/1000Mbps Combo Port	2*100/1000Mbps Combo Ports	
PoE			
PoE Port	Port 1-2: 802.3 bt Port 3-16: 802.3 af/at	Port 1-2: 802.3 bt Port 3-24: 802.3 af/at	
PoE Standard	802.3af/at/bt compliant PoE		
PoE Power Supply Type	Mid-span and End-span		
PoE Pin Assignment	1/2(+), 3/6(-), 4/5(+), 7/8(-)		
	60 W max for port 1-2	60 W max for port 1-2	
PoE Power	30 W max for port 3–16	30 W max for port 3-24	
	200 W Max. (PoE power budget)	250 W Max. (PoE power budget)	
Switch Property			
	IEEE 802.3i		
	IEEE 802.3u		
Standards and	IEEE 802.3ab		
Protocols	IEEE802.3af		
	IEEE802.3at		
	IEEE802.3bt		
Forwarding Mode	Store and Forward		
Switching Capacity	7.2 Gbps	8.8 Gbps	
Packet Forwarding Rate	5.36 Mpps	6.55 Mpps	
MAC Address Table	4k	4k	
Packet Buffer Memory	4.1MB	4.1MB	
Power Supply			
Input Power	AC 100-240V, 50/60 Hz		



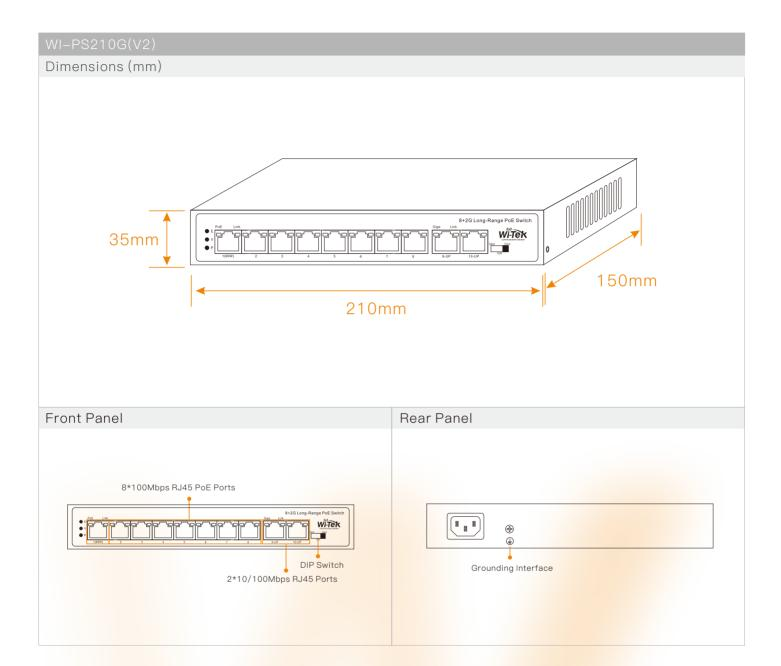


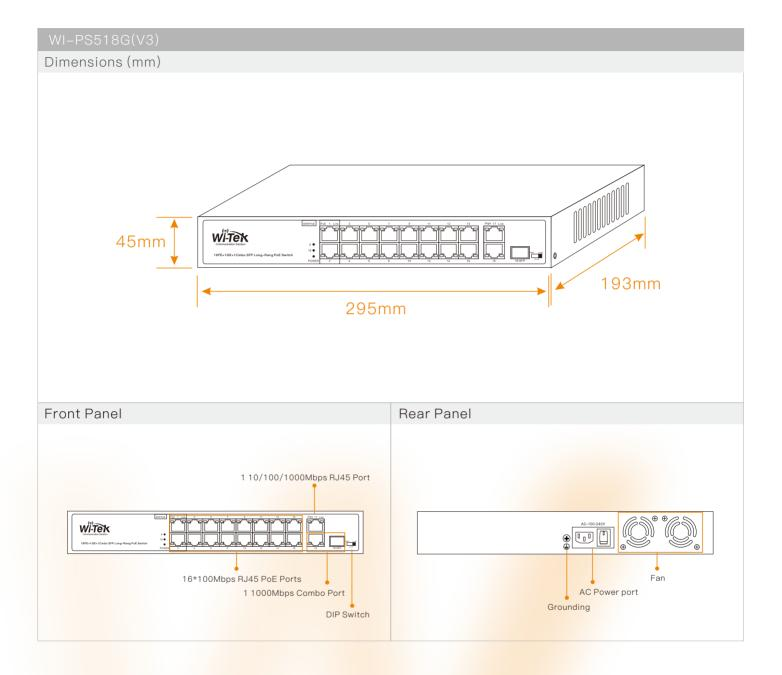
Model	WI-PS518G	WI-PS526G
Power Consumption	Idle: 5W	Idle: 6W
1 ower consumption	100% Traffic Rate with PoE: 205 W	100% Traffic Rate with PoE: 256W
Physical Characteristics		
LED Indicators	PoE: Solid on: Equipment connected, normal power supply Off: Port not for terminal equipment power supply LNK/ACT: Solid on: Port connected Blinking: Data transmission Off: Port disconnected PWR: Solid on: The device power on is normal Off: The device is power off or failed	y
Fan Quantity	Fanless	
Dimensions (W*D*H)	295*193*45mm	440*290*45mm
Weight	Net Weight: 1.75kg	Net Weight: 3.25kg
Weight	Package Weight: 2.5kg	Package Weight: 4.05kg
Installation	Rack-Mounted	Rack-Mounted
Environmental		
Reliability	Surge Immunity	Common mode 6KV Differential mode 2kV
	ESD Protection	Contact discharge 6K Air discharge 8kV
Operating Temperature	-10°C ~ 55°C (14°F ~ 131°F)	
Storage Temperature	-40°C ~ 70°C (-40°F ~ 158°F)	
Operating Humidity	10-90% RH non-condensing	
Storage Humidity	5-90% RH non-condensing	
Certification		
Certification	CE, FCC, RoHS, UKCA, RCM	

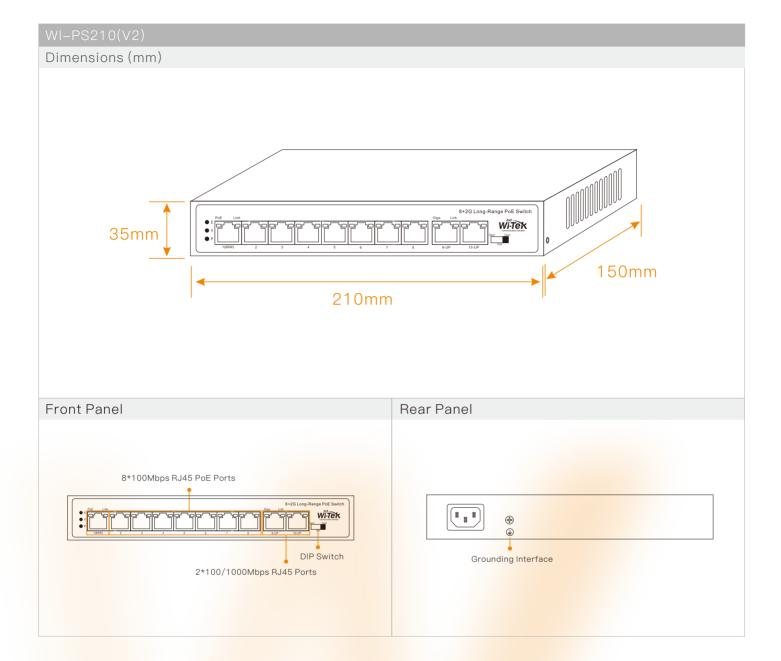
Appearances and Dimensions

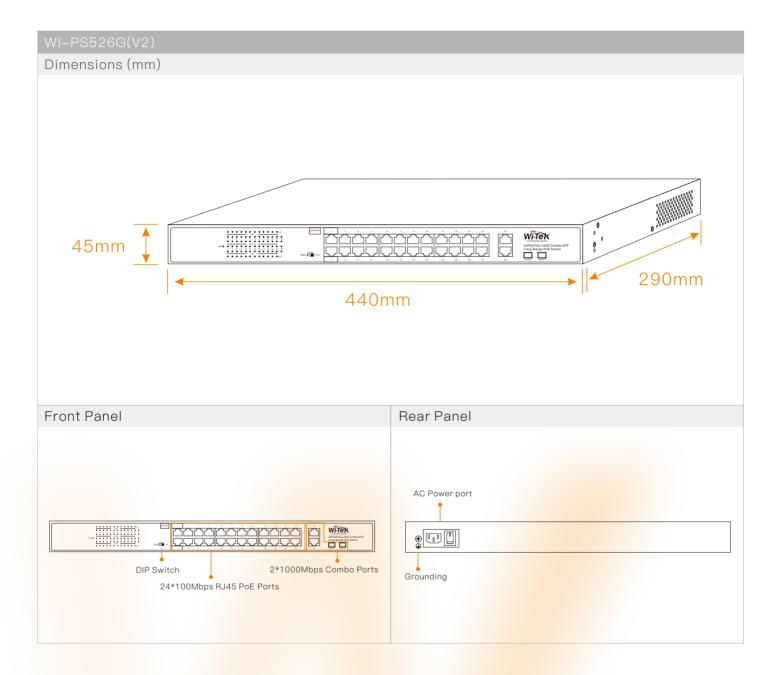












Package Contents

Welcome to order our products. After purchasing, you will receive:

(For WI-PS205(V2), WI-PS210(V2), WI-PS210G(V2))	
Items	Quantity
Switch	1 pcs
Wall-Mounted Kit	1 pcs
Power Cord	1 pcs
Quick Installation Guide	1 pcs

(For WI-PS518G(V2), WI-PS526G(V2))	
Items	Quantity
Switch	1 pcs
Rack-Mounted Kit	1 pcs
Power Cord	1 pcs
Quick Installation Guide	1 pcs

CE FC RoHS I UK CA

Wireless-Tek Technology Limited

Address: Biaofan Technology Building 402, Bao'an street,

Baoan District, Shenzhen City, Guangdong, China

Website: www.wireless-tek.com

Tel: 86-0755-32811290

Email: sales@wireless-tek.com

Technical Support: tech@wireless-tek.com







Technical Support

Cloud Management

Company Website

©2023 Wireless-tek Technology Limited. All Rights Reserved.

Version, V1.0, updated 2023-12-22.

The information in this document is subject to change without notice.

Every effort has been made in the preparation of this document to ensure accuracy of the contents, but all statements, information, and recommendations in this document do not constitute a warranty of any kind, express or implied.